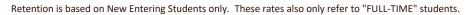
SMSU Art Teacher Education Program Data

Retention of New Entering Student Cohorts

Fall Entering Terms 2014-2021





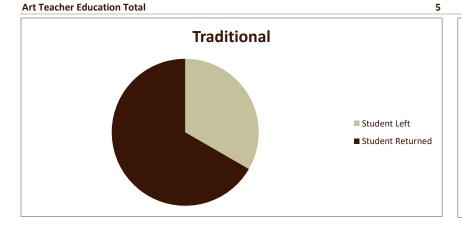
1

5

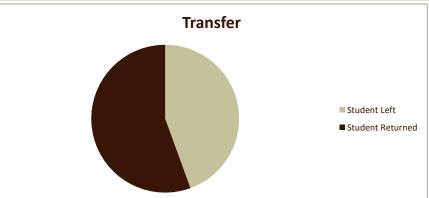
10

32

Retention Rates			Term								
											8-Yr.
Program	Category	Result	Fall 2014	Fall 2015	Fall 2016	Fall 2017	Fall 2018	Fall 2019	Fall 2020	Fall 2021	Composite Retention
Art Teacher Education											
	Traditional										
		% Students Leaving	50.0%	0.0%	20.0%	0.0%	0.0%	0.0%	100.0%	75.0%	31.8%
		% Students Retained	50.0%	100.0%	80.0%	100.0%	100.0%	100.0%	0.0%	25.0%	68.2%
	Transfer										
		% Students Leaving	100.0%	0.0%		100.0%	0.0%	0.0%	100.0%	0.0%	50.0%
		% Students Retained	0.0%	100.0%		0.0%	100.0%	100.0%	0.0%	100.0%	50.0%
			Fall 2014	Fall 2015	Fall 2016	Fall 2017	Fall 2018	Fall 2019	Fall 2020	Fall 2021	8-Yr.
SMSU Overall Traditional Rate		68.4%	68.3%	59.9%	64.7%	67.2%	73.7%	63.1%	67.1%	66.5%	
Students in Cohort			Term								
Program	Category	Result	Fall 2014	Fall 2015	Fall 2016	Fall 2017	Fall 2018	Fall 2019	Fall 2020	Fall 2021	Total
Art Teacher Education	Traditional	# Students Leaving	2		1				1	3	7
		# Students Retained	2	2	4	1	2	3		1	15
	Traditional Total		4	2	5	1	2	3	1	4	22
	Transfer	# Students Leaving	1			3			1		5
		# Students Retained		2			1	1		1	5



Transfer Total



1

1